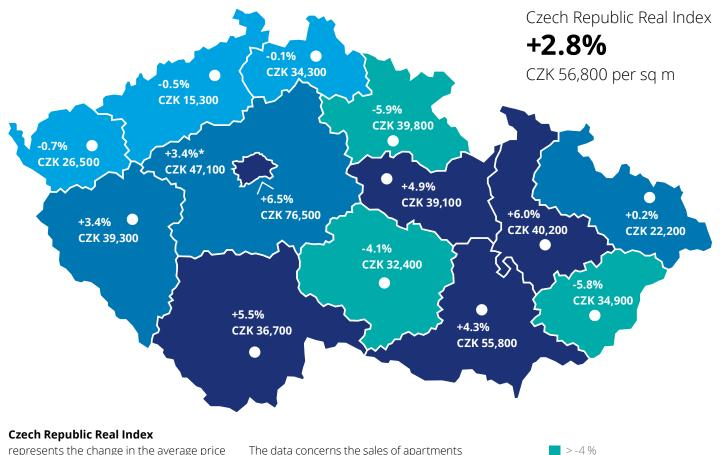
Deloitte.



Deloitte Real Index Q3 2018

Actual prices of apartments sold in the CR



represents the change in the average price percentage denoting the apartments sold in the regional capitals compared to the previous period (Q2 2018).

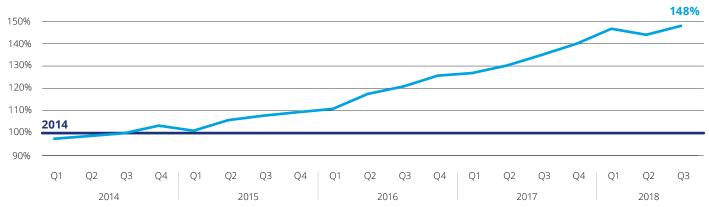
Price per sq m in the reviewed quarter for the sales completed in the regionals capitals.

The data concerns the sales of apartments incorporated in the land registry in the form of purchase contracts.

* Average for the towns of Benešov, Beroun, Kladno and Mladá Boleslav and the districts of Prague-East and Prague-West.



Development of the actual apartment sales prices index in Prague and regional capitals



Realised sales price

Average price, aggregate transaction volume and the number of sales in the reviewed period Q3 2018 per segment in Prague and regional capitals



Development projects CZK 67,300 per sq m

CZK 11.6 billion 2,584 sales (of which 1,801 first sales)



Brick houses CZK 57,100 per sq m CZK 5.8 billion 1,662 sales



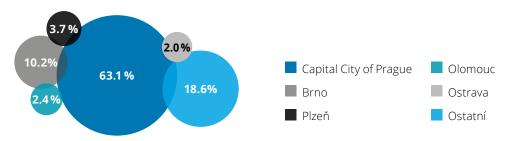
Prefab. apartment **buildings**

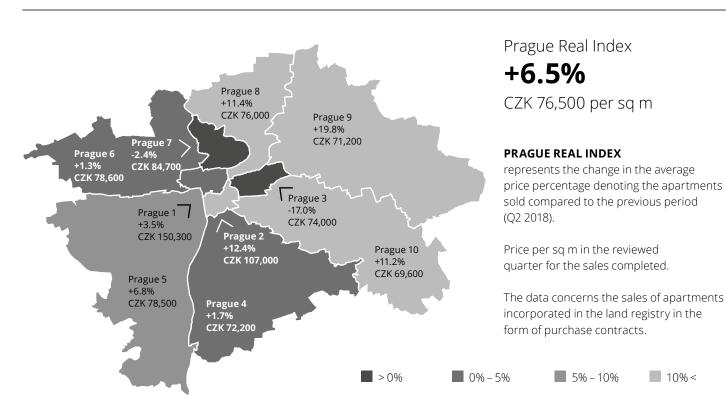
CZK 44,400 per sq m CZK 5.4 billion

2,256 sales

first sales CZK 65,600 per sq m re-sales CZK 71,000 per sq m apartments marked as sold by developers CZK 72,600 per sq m

Structure of the apartment sales volume in Q3 2018





Average price, aggregate transaction volume and the number of sales in the reviewed period Q3 2018 per segment in Prague



Development projects CZK 78,500 per sq m

CZK 8.3 billion 1,523 sales (of which 1,099 first sales)



Brick houses CZK 81,900 per sq m CZK 3.7 billion 736 sales



Prefab. apartment **buildings** CZK 65,400 per sq m

CZK 2.4 billion 681 sales

first sales CZK 76,200 per sq m re-sales CZK 84,500 per sq m apartments marked as sold by developers CZK 92,700 per sq m