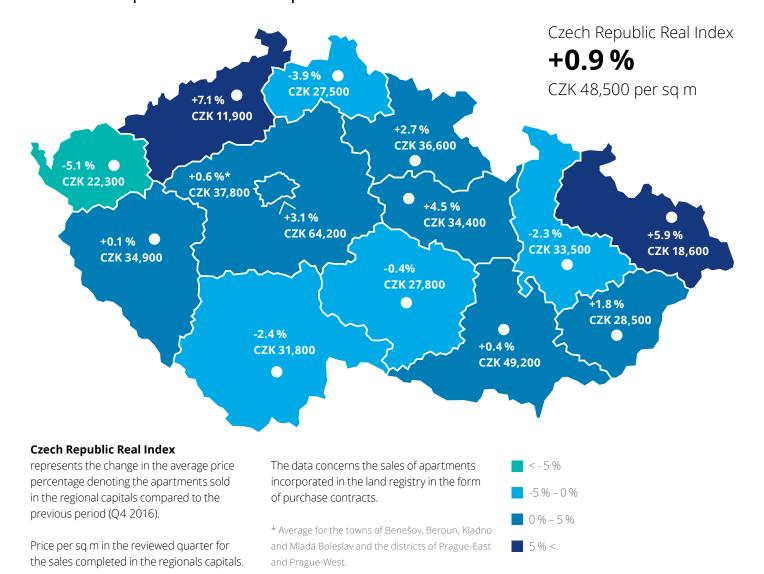
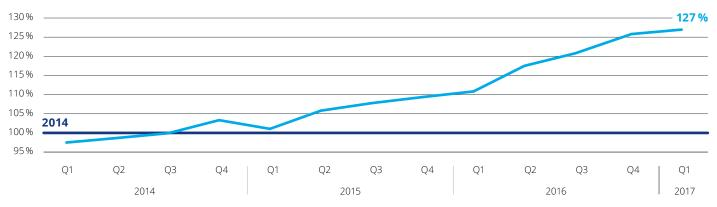
# **Deloitte.**

## **Deloitte Real Index Q1 2017**

# Actual prices of apartments sold in the CR



#### Development of the actual apartment sales prices index in Prague and regional capitals



Realised sales price

Average realised sales price for the whole of

### Average price, aggregate transaction volume and the number of sales in the reviewed period Q1 2017 per segment in Prague and regional capitals



**Development projects CZK 57,900 per sq m**CZK 10.0 billion
2,552 sales (of which
1,797 first sales)

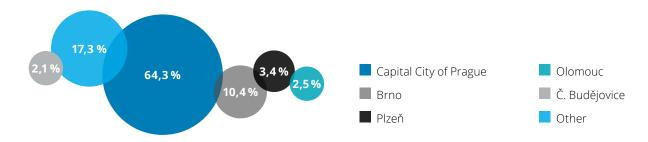


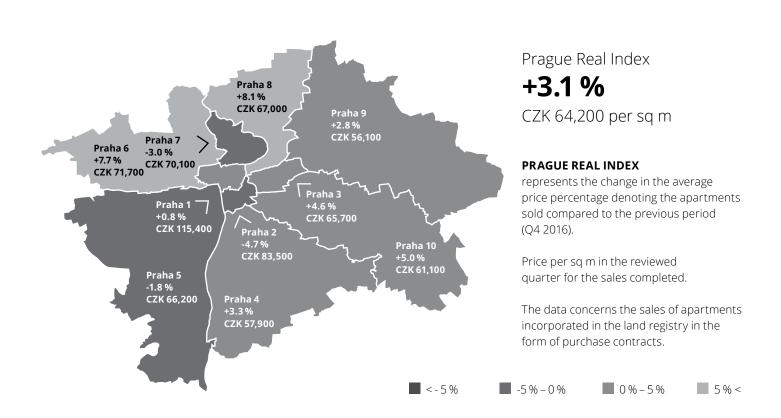
**Brick houses CZK 47,700 per sq m**CZK 5.5 billion
1,816 sales



Prefab. apartment buildings CZK 38,400 per sq m CZK 4.8 billion 2,260 sales

#### Structure of the apartment sales volume in Q1 2017





### Average price, aggregate transaction volume and the number of sales in the reviewed period Q1 2017 per segment in Prague



**Development projects CZK 65,800 per sq m**CZK 7.3 billion
1,604 sales (of which
1,128 first sales)



Brick houses CZK 68,700 per sq m CZK 3.4 billion 777 sales



Prefab. apartment buildings CZK 55,300 per sq m CZK 2.3 billion 764 sales