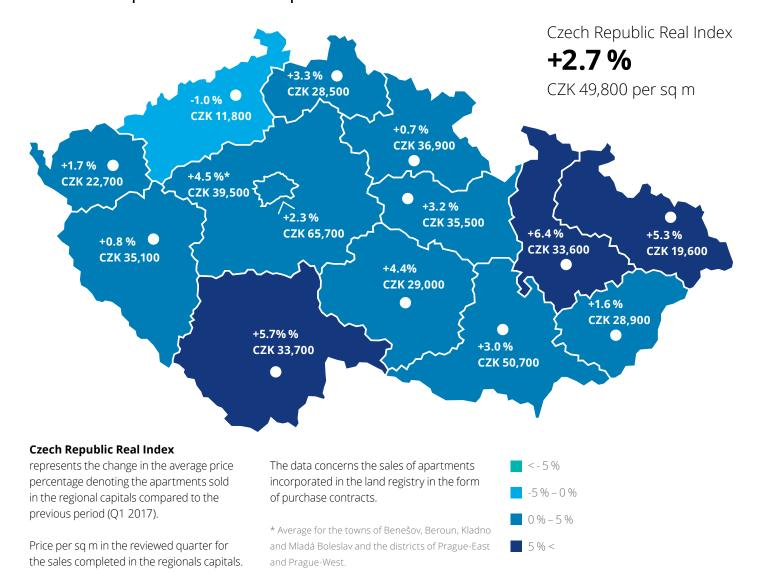
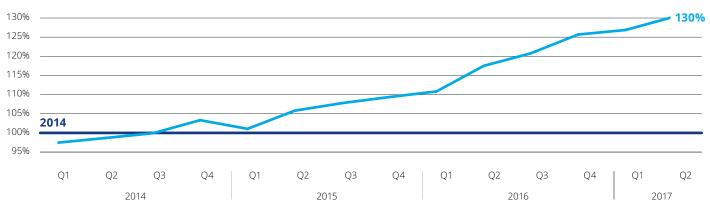
# **Deloitte.**

## **Deloitte Real Index Q2 2017**

## Actual prices of apartments sold in the CR



#### Development of the actual apartment sales prices index in Prague and regional capitals



Realised sales price
Average realised sales price for the whole of 2014 = 100 %

Average realised sales price for the whole of 20 All the prices include VAT.

### Average price, aggregate transaction volume and the number of sales in the reviewed period Q2 2017 per segment in Prague and regional capitals



**Development projects CZK 59,400 per sq m**CZK 9.7 billion
2,380 sales (of which
1,662 first sales)

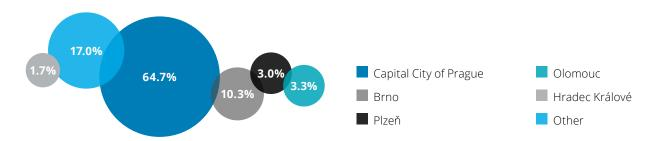


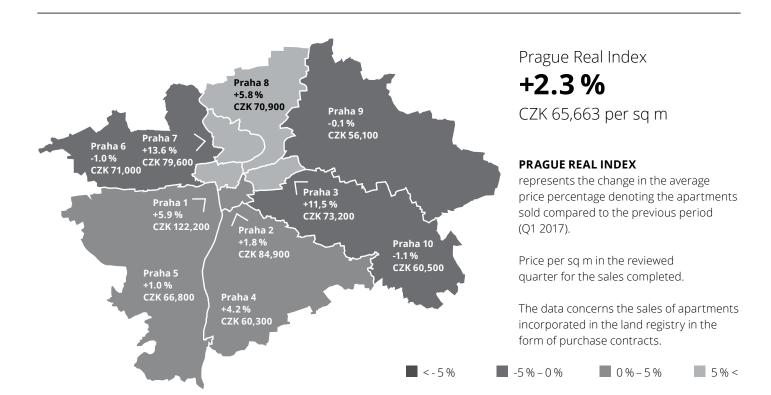
**Brick houses CZK 50,900 per sq m**CZK 6.3 billion
1,993 sales



Prefab. apartment buildings CZK 39,100 per sq m CZK 5.2 billion 2,352 sales

#### Structure of the apartment sales volume in Q2 2017





### Average price, aggregate transaction volume and the number of sales in the reviewed period Q2 2017 per segment in Prague



Development projects CZK 66,600 per sq m (first sales 63 200 per sq m re-sales 75 100 per sq m)

CZK 7.3 billion 1,563 sales (of which 1,119 first sales)



**Brick houses CZK 71,000 per sq m**CZK 4.1 billion
905 sales



Prefab. apartment buildings CZK 56,400 per sq m CZK 2.4 billion 769 sales