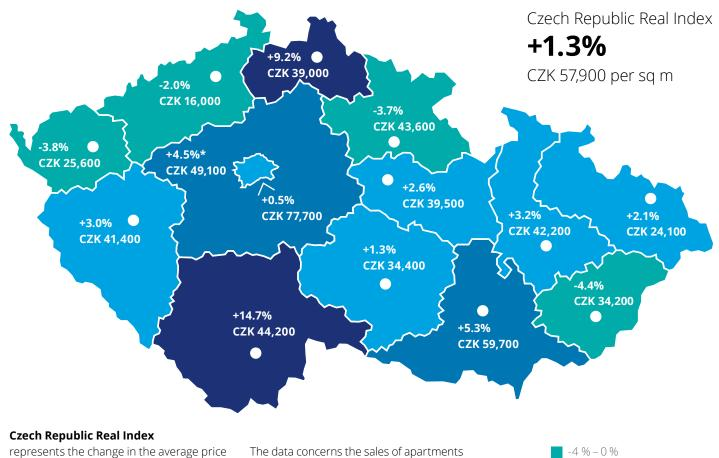
Deloitte.

Deloitte Real Index Q1 2019

Actual prices of apartments sold in the CR



represents the change in the average price percentage denoting the apartments sold in the regional capitals compared to the previous period (Q4 2018).

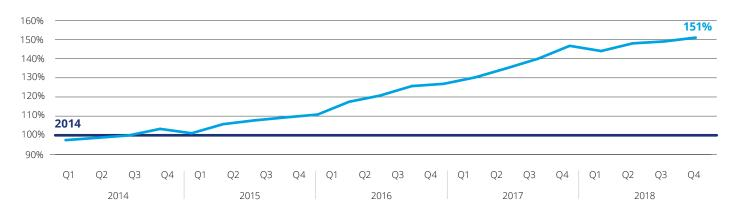
Price per sq m in the reviewed quarter for the sales completed in the regionals capitals.

The data concerns the sales of apartments incorporated in the land registry in the form of purchase contracts.

* Average for the towns of Benešov, Beroun, Kladno and Mladá Boleslav and the districts of Prague-East and Prague-West.



Development of the actual apartment sales prices index in Prague and regional capitals



Realised sales price

Average price, aggregate transaction volume and the number of sales in the reviewed period Q1 2019 per segment in Prague and regional capitals



Development projects CZK 66,800 per sq mCZK 10.9 billion 2,628 sales (of which 1,949 first sales)



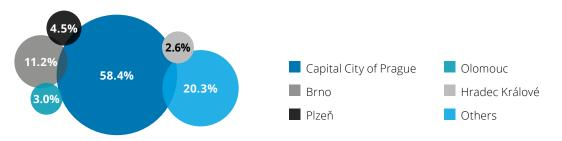
Brick houses CZK 60,000 per sq m CZK 5.3 billion 1,440 sales

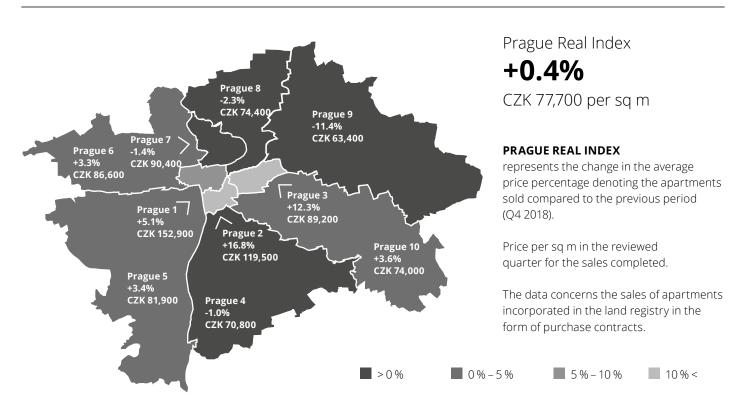


Prefab. apartment buildings CZK 45,000 per sq m CZK 5.0 billion 2,025 sales

first sales CZK 64,500per sq m re-sales CZK 73,600 per sq m apartments marked as sold by developers CZK 82,600 per sq m

Structure of the apartment sales volume in Q1 2019





Average price, aggregate transaction volume and the number of sales in the reviewed period Q1 2019 per segment in Prague



Development projects CZK 78,600 per sq mCZK 6.7 billion
1,377 sales
(of which 971 first sales)



Brick houses CZK 85,800 per sq mCZK 3.4 billion
643 sales



Prefab. apartment buildings CZK 66,600 per sq m CZK 2.3 billion 632 sales

first sales CZK 76,000 per sq m re-sales CZK 85,000 per sq m apartments marked as sold by developers CZK 100,100 per sq m