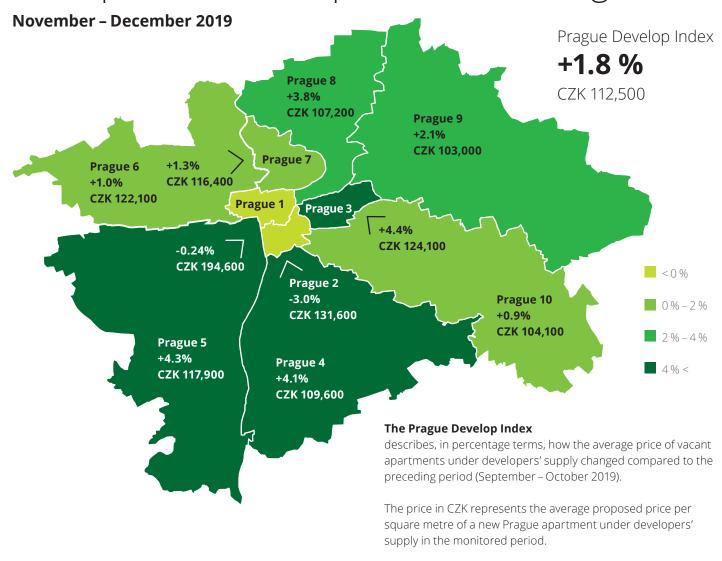
# Deloitte.



# **Deloitte Develop Index**

Offer prices of new apartments in Prague



#### Development of the average proposed price of vacant apartments in Prague



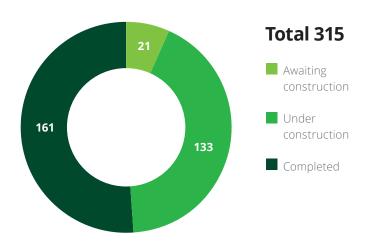
Proposed price of vacant units

ullet Average proposed price of vacant units on the market for the entire 2014 = 100 %

## Supply structure by availability at the end of the period:


	Number of apartments	Sum of proposed prices (CZK million)
1+	1,184	4,847
2+	1,953	11,348
3+	1,435	12,880
4+	577	7,056
5+	106	2,301
6+	16	382
Total	5,271	38,812

## Status of projects in supply at the end of the period:



#### Structure of apartments on offer in Prague per type of project





# New development projects put on the market during the period:

Number

of projects

734

Number of apartments

5,727

Sum of proposed prices (CZK million)

114,400

Average price (CZK/sqm)

#### Top 5 developers according to units disposals from the price lists\* during the period and the sum of offer prices (CZK million): 1,072 155 72 834 442 57 **57** 364 83 53 357 Returned to supply 248 \* Units indicated in the price lists of individual projects as "sold". All prices are stated including VAT. FINEP CZ **STAR GROUP PSN YIT Central**

Group