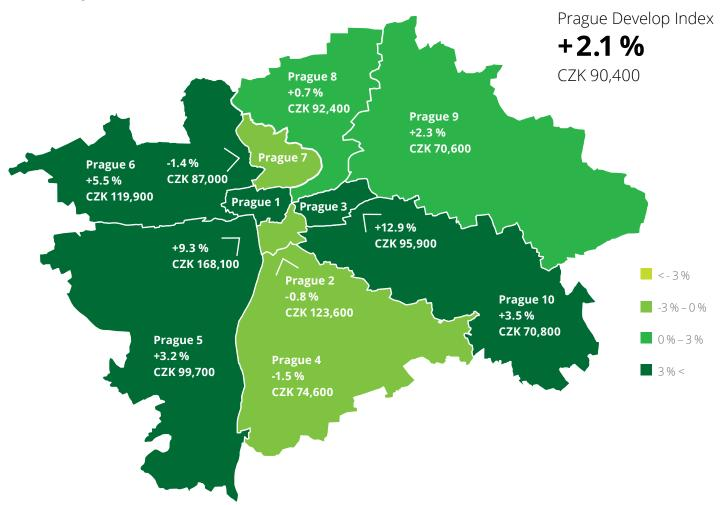
# **Deloitte.**



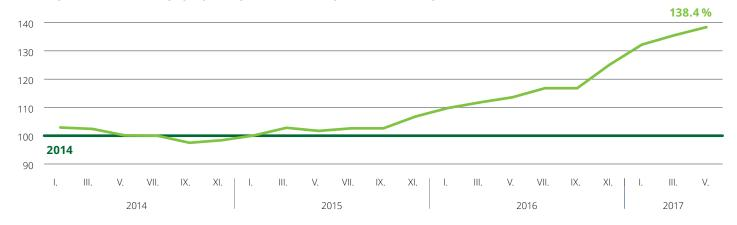
### **Deloitte Develop Index**

## Offer prices of new apartments in Prague

March - April 2017



#### Development of the average proposed price of vacant apartments in Prague



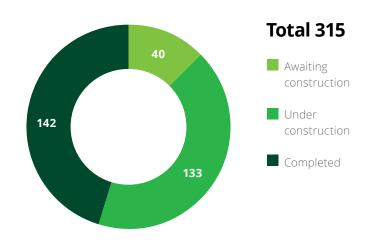
Proposed price of vacant units

Average proposed price of vacant units on the market for the entire 2014 = 100 %

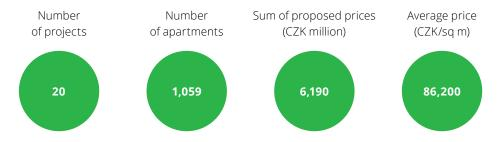
#### Supply structure by availability at the end of the period:

#### Status of projects in supply at the end of the period:

	Number of apartments	Sum of proposed prices (CZK million)
1+	592	1,933
2+	1,413	6,875
3+	1,214	8,619
4+	712	7,344
5+	133	2,412
6+	17	365
Total	4,081	27,548



#### New development projects put on the market during the period:



Top 5 developers according to apartment disposals from the price lists\* during the period and the sum of offer prices (CZK million):

